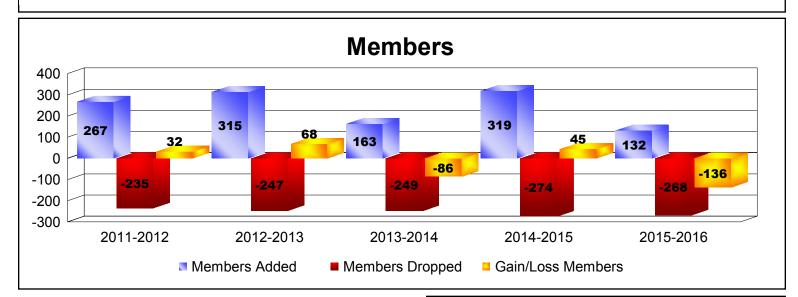
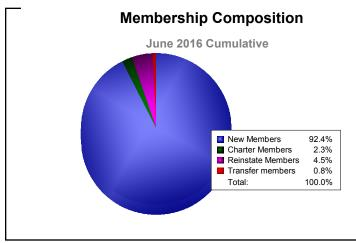
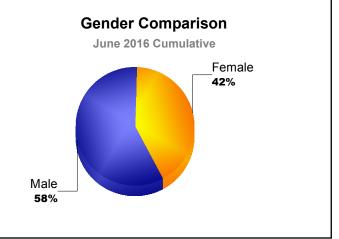
## District LC 5

Year	New Clubs	Dropped Clubs	Gain/ Loss Clubs	New Members	Charter Members	Reinstate Members	Transfer Members	Total Member Added	Total Members Dropped	Gain/ Loss Members
2011-2012	1	-3	-2	224	25	10	8	267	-235	32
2012-2013	3	0	3	196	87	22	10	315	-247	68
2013-2014	1	-1	0	132	25	4	2	163	-249	-86
2014-2015	3	-3	0	222	84	6	7	319	-274	45
2015-2016	0	0	0	122	3	6	1	132	-268	-136
Average	2	-1	0	179	45	10	6	239	-255	-15
-3 2011-2012		)12	2012-2013 New Clubs		2013-20		2014-2015 ain/Loss Clu		2015-2016	







MBR0065